

ECONOMIC SIGNIFICANCE OF RECREATIONAL BOATING IN OKLAHOMA

nmma.org

TOTAL ANNUAL

ECONOMIC IMPACT OF RECREATIONAL BOATING:

\$583.9 MILLION

CONGRESSIONAL DISTRICT 2

| Number of Recreational Boats* | 58,646 |
|--|------------------------|
| Recreational Boating Industry Businesses | 161 |
| Total Jobs | 4,591 |
| Annual Recreational Boating-Related Spending | \$248.0 MILLION |

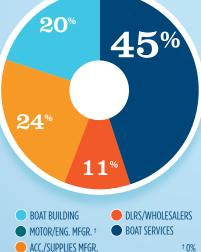
RECREATIONAL BOATS IN OK-2 TOTAL BOATS* 58,646 **REGISTERED BOATS** 58.646 Power boats 50.127 PW(s 6.849 Sailboats 576 **POWER BOATS PWCs SAILBOATS OTHER BOATS Other Boats** 1,094 85% $12^{\%}$ 1% 2% **HOUSEHOLDS PER BOAT** 5.0

* Total boats are registered boats as reported by states to the USCG.

RECREATIONAL BOATING CREATES JOBS IN OK-2

| TOTAL BOATING JOBS | 1,180 |
|----------------------------|-------|
| Boat Building | 240 |
| Motor / Engine Mfgr. | - |
| Accessory / Supplies Mfgr. | 287 |
| Dealers / Wholesalers | 125 |
| Boat Services | 528 |
| | |

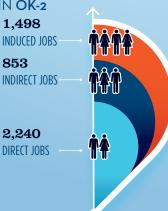


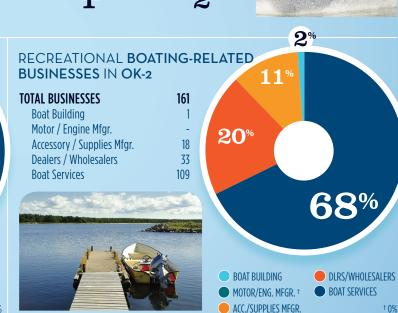


ESTIMATED JOBS IMPACT OF RECREATIONAL BOATING-RELATED SPENDING IN OK-2

| EST. TOTAL JOBS | 4,591 |
|-------------------------|----------|
| | MILLIONS |
| EST. TOTAL LABOR INCOME | \$190.5 |
| Est. Direct Income | \$77.1 |
| Est. Indirect Income | \$47.8 |
| Est. Induced Income | \$65.6 |

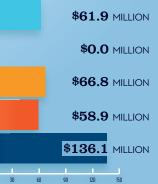






RECREATIONAL BOATING INDUSTRY SALES IN OK-2

| Boat Building Motor / Engine Mfgr. Accessory / Supplies Mfgr. TOTAL MFGR. SALES | MILLIONS \$61.9 \$0.0 \$66.8 \$128.7 | | |
|--|---|---|----|
| Dealers / Wholesalers Boat Services TOTAL RETAIL & SERVICES SALE | \$58.9 \$136.1 S \$195.0 | ŀ | |
| | VHOLESALERS ERVICES | | 30 |



Source: NMMA's Center of Knowledge; Recreational Marine Research Center at Michigan State University